# **Beca - Frankly Engagement Metrics**

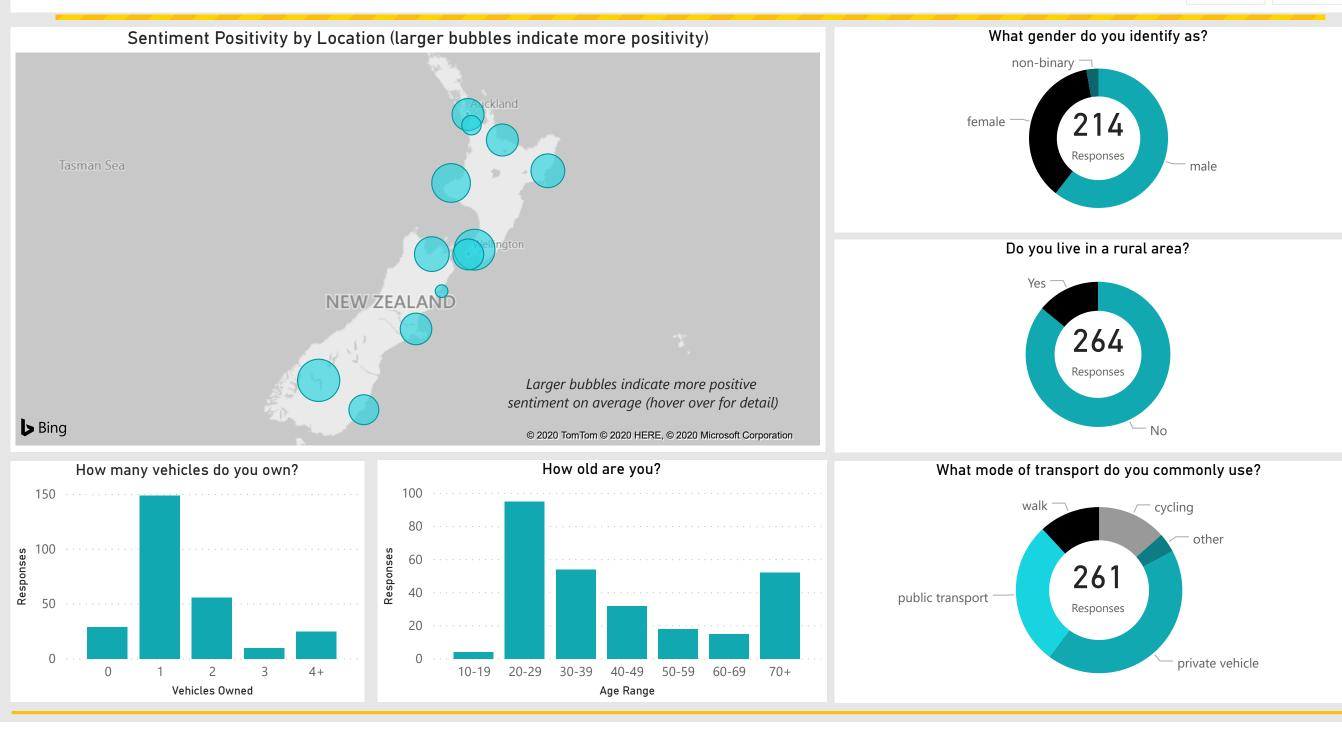
Date Range

1/01/2020 31/07/2020



調 Beca

Date Range



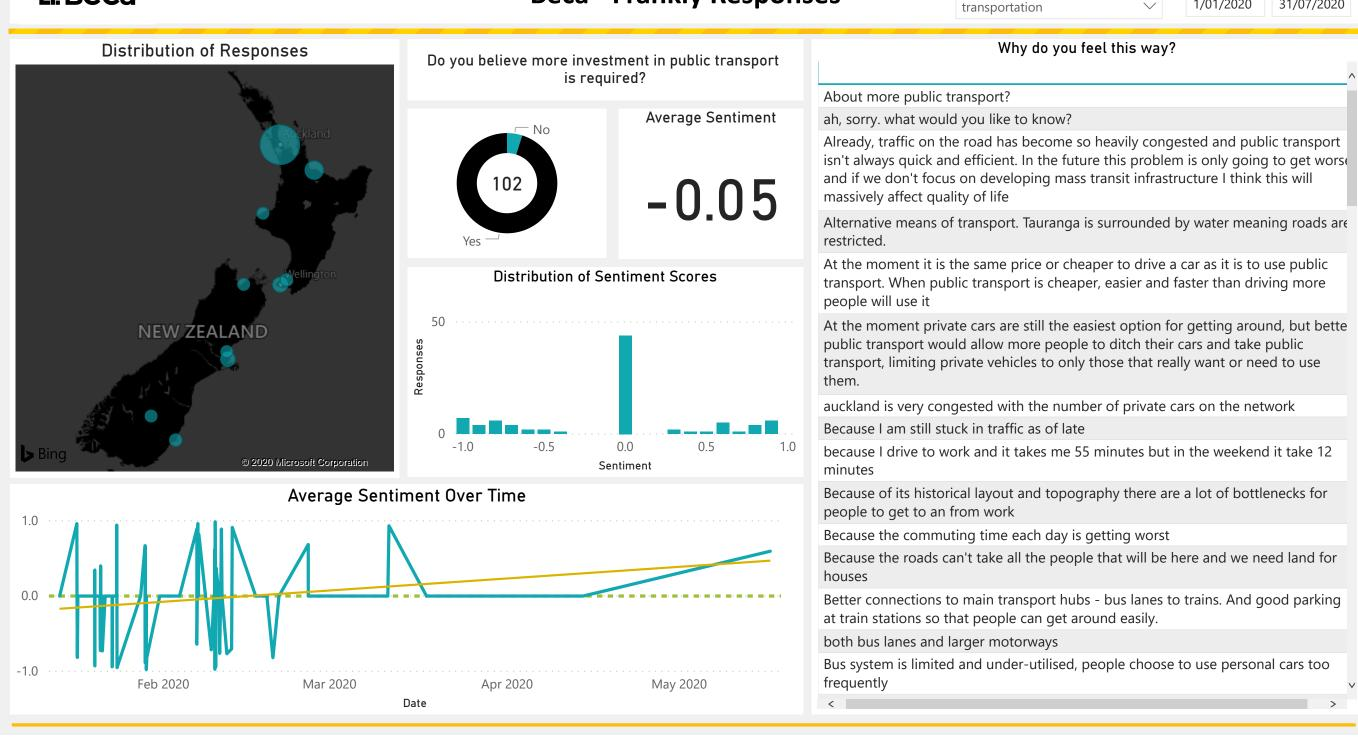
## **Beca - Frankly Responses**

Issue

Date Range

 $\sim$ 

1/01/2020 31/07/2020



iii Beca	Beca - Frankly Responses	Location         Date Range           All          1/01/2020         31/07/2020
Infrastructure	Living Costs	Overcrowding
Do you think that the current infrastructure in your area is good enough for the current population?	Do you consider living in [location] affordable?	Would you prefer construction in urban areas as opposed to rural areas in your area?
68 Responses	45 Responses	48 Responses
Why do you feel this way?	Why do you feel this way?	Why do you feel this way?
Utilities work well, traffic isnt a major problem and the community functions well     unreliable	younger people cannot afford to buy a house With it being a tourist destination and all, everything costs so much when compared to other cities	Yeah, its because if you are just developing the urban areas, the would have more influx and ultimately the people around rural areas would tend to move more to urban areas
Traffic bottlenecks exist eg Victoria tunnel, plus limited or poorly designed cycle ways (eg Island bay). Trains are getting better. Investment in school upgrades continues and needs to	Well manage budget and job can afford to live here We own a house and have a moderate mortgage. we can afford to live in auckland within our means	With low population growth it is not necessary for rural inclusion to any extent. Additionally, there is community benefit to keep to population urban even if this means tighter packed
There will be a higher burden on our existing infrastructure and resources. there are so many cars and people	Water isn't metered. Don't have as bad traffic jams as Auckland. The rent is too high.	well no one wants to live in a city so having a lot of construction happening there would be fine and i live rural so i don't care what happens in the city
Cores	<ul> <li>Distribution of Sentiment Scores</li> </ul>	<ul> <li>Distribution of Sentiment Scores</li> </ul>
40 20 0 -1.0 -0.5 0.0 0.5 1.0	Sector 10 0.5 0.0 0.5 1.0 0.0 0.5 0.0 0.5 0.0 0.5 0.0 0.5 0.0 0.5 0.5	20 10 0 -1.0 -0.5 0.0 0.5 1.0
$\bigcirc \qquad \bigcirc \qquad$	$\bigcirc \qquad \bigcirc \qquad$	$\bigcirc$

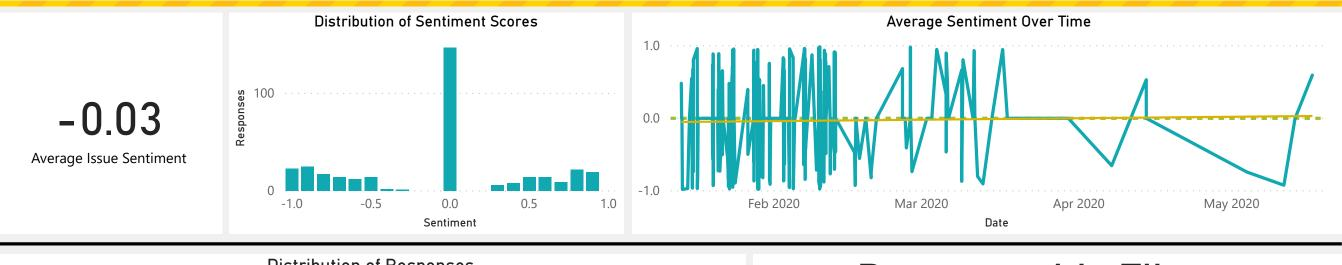
聞 Beca	Beca - Frankly Responses	Location         Date Range           All         1/01/2020         31/07/2020
Roads	Sustainability	Transportation
Are roads wide enough for parking in your area?	Do you think there is pressure on the environment because of population growth?	Do you believe more investment in public transport is required?
12 Responses	10 Responses	102 Responses
Why do you feel this way?	Why do you feel this way?	Why do you feel this way?
A Well, it generally takes me 1.5 hours to get to work in the morning, and sometimes it has taken me over 2 hours.	well development helps improve infrastructure, which should be good for the environment	your service this great opportunity to invest in rail yes, one of the measures
there are too many cars, too many people	no sir	Yes, much better public transport. But crucially we need to be
Some of the residential roads are too narrow for parked cars and two way traffic	more people equals more pollution, what do you think? I believe we can do even more to be sustainable	undertaking development in areas that are already well connected. I live in Howick and the level of density growth and
not really it's a design issue that would be better resolved with better urban design	Harbours and resources under pressure, air and water pollution	instill is madness for a suburb with only two roads out. yes, but not in cycleways
most main roads are busy during morning and afternoon rush	For too long we have simply built to support population growth with no regard for the negative impacts that this has on our	yes, but I think it is not fair for us who have been here to pay so
hour. The presence of road works usually makes the effects	environment. The environment is not only important from an	much for those who are coming in here
Distribution of Sentiment Scores	Distribution of Sentiment Scores	Distribution of Sentiment Scores
2 1 0 -1.0 -0.5 0.0 0.5 1.0	s 5 0 -1.0 -0.5 0.0 0.5 1.0	50 0 -1.0 -0.5 0.0 0.5 1.0
0O	0	0

## **調Beca**

### **Beca - Issue Sentiment By Demographics**

Date Range

1/01/2020 31/07/2020



#### **Distribution of Responses**



**調 Beca** 

## **Beca - Frankly Responses**

1/01/2020 31/07/2020

